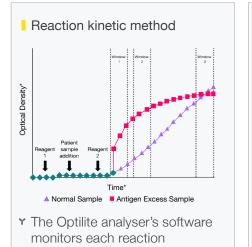
Optilite[®]

Proven and dedicated protein analyser

Trust your results with the Optilite[®] analyser - world class antigen excess protection

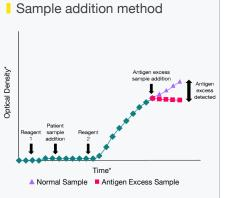
VOptilite

The Optilite analyser can utilise three different methods for advanced antigen excess protection to increase your confidence in delivering accurate results. Each assay requiring antigen excess protection is fully optimised using the method that best fits the assay. Importantly, once antigen excess is identified by the Optilite analyser, the sample will be automatically diluted until an end result is obtained.

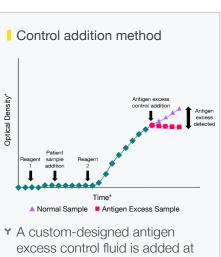


100

 The reaction traces are thoroughly analysed to detect signs of antigen excess behaviour



- The Optilite analyser adds extra patient samples at the end of the reaction
- Y The change in absorbance is monitored to detect samples in antigen excess, in which case the reaction will not show an increase in absorbance



Y Similar principle as the sample addition method

the end of the reaction

Antigen excess or prozone effect is a phenomenon where high concentrations of analytes limit the formation of antigenantibody immune-complexes. Antigen excess causes falsely low level analyte results, is sample-specific and can occur in any type of immunoassay.

Undetected antigen excess leads to under-estimation of the actual analyte concentration in the sample. In consequence, it can potentially give rise to inappropriate patient management and unnecessary patient follow-up. This is best managed through general awareness by the laboratory specialist supported by appropriate tools.

*Time and optical density values are assay-specific



Optimised. Dedicated. True protein leadership.

Find out how your laborotory can benefit by contacting info@bindingsite.com or visiting www.bindingsite.com

Optilite® is a registered trademark of The Binding Site Group Ltd (Birmingham, UK) in certain countries. © 2022, The Binding Site Group Ltd, Birmingham, UK. Binding Site MKG1076 October 2022